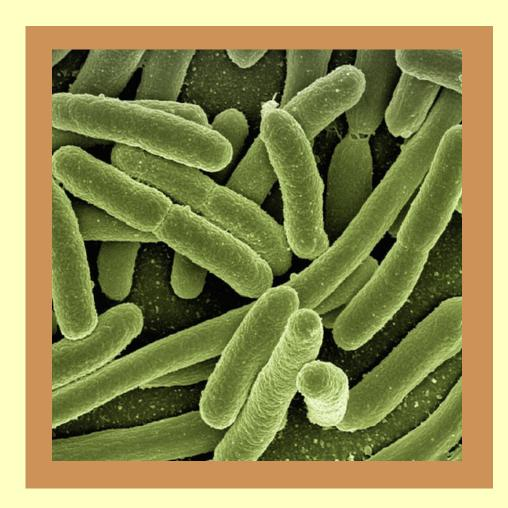
STEM Samo

E, coli



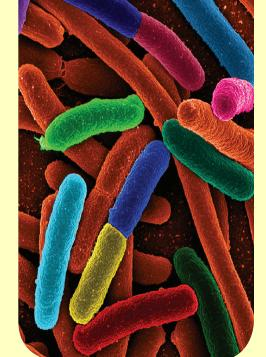




Do you need an idea for a scientific study? Try out one of our ideas or make one of your own.

Start learning right now about E. coli bacteria. Take the following brief quiz to see how much you already know about common bacteria that can cause infections and illness. See the bottom of page 4 to check your answers.

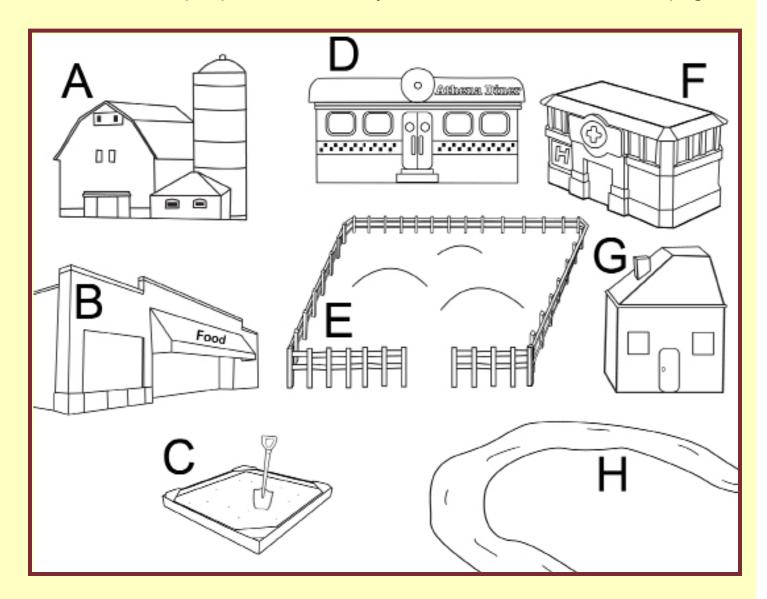
- 1. What does the "E" in *E. coli* represent?
 - a. Everywhere
 - b. Eustachian
 - c. Europe
 - d. Escherichia
- 2. What is the shape of *E. coli* bacteria?
 - a. spherical
 - b. rod
 - c. spiral
 - d. disk
- 3. Most strains of *E. coli* are harmless to humans.
 - a. True
 - b. False
- 4. In what year was E. coli first identified?
 - a. 1795
 - b. 1885
 - c. 1905
 - d. 1945



- 5. What is the optimal growth temperature for most strains of *E. coli*?
 - a. 85 °F
 - b. 90 °F
 - c. 98 °F
 - d. 105 °F

Where in the World?

The map below shows a typical community. Some locations are possible sites for contracting harmful strains of *E. coli*. For each lettered site, state whether the location is likely or not likely to be a source of *E. coli* bacteria that could make people sick. Check your answers on the bottom of page 4.



Please visit our site for more helpful information: **STEMsims.com**



They are Everywhere!

The activity on the previous page showed that *E. coli* bacteria are common in many locations. Some of these places, such as hospitals and a sandbox, might be unexpected locations to find the bacteria. How can a child's sandbox be a site for hosting the bacteria? The problem arises when many dogs, cats, raccoons, and other animals see a sandbox as their personal litter box.

The bacteria that live in their intestinal tract is carried in their wastes and deposited into the sandbox. Children playing in the sandbox then touch the contaminated sand and place their hands in their mouths. A short time later, the child comes down with a severe case of diarrhea and nausea that is caused by the *E. coli* bacteria.





How can a hospital be a location where *E. coli* infections are passed? Human wastes in bedpans must be handled by workers who, if thy fail to follow proper sanitizing guidelines, can then pass the bacteria onto other patients as they take other patients' temperatures or provide them with their meals. Handwashing and disinfecting protocols must be followed exactly to reduce the likelihood of spreading *E. coli* in a hospital setting.

All locations (A - H) are possible contamination sites.

Answers: Page 2 Answers: 1) d, 2) b, 3) a, 4) b, 5) c, which happens to be human body temperature. Page 3 Answers:

The Science Fair Kits project was funded in part under the Department of Homeland Security Science and Technology Directorate grant contract #N10PC20003. Its contents are solely the responsibilities of the authors and do not necessarily represent the official views of the Department of Homeland Security.

© 2024 STEM Sims. All rights reserved. Reproduction in whole or in part is prohibited without the prior written consent of the copyright owner. The information presented in this document does not form part of any quotation or contract, is believed to be accurate and reliable, and may be changed without notice. No liability will be accepted by the publisher for any consequence of its use. Publication thereof does not convey nor imply any license under patent or other industrial or intellectual property rights.